

Solideal SolidAir SM Tires for Skid Steer Loaders

We Are All About Getting the Job Done. **For Less**.

In certain conditions, nothing is as durable as a smooth tread. For severe applications on hard, dry surfaces the SolidAir Smooth provides ultimate service life and stability. That's productivity. That's our Lowest Operating Cost Solution (LOCS).



FEA-validated Aperture Design

- Unique aperture design resists cracking
- Optimized shock absorption
- Allows deformation under load while maintaining stability and support for a smoother ride



Full-width, Smooth-treaded Footprint

 Maximizes tread life and stability and reduces chipping and chunking

Reusable Wheel

- No need to purchase wheel at every change
- Quick fit design eliminates need for component rings for quicker installation



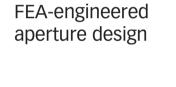




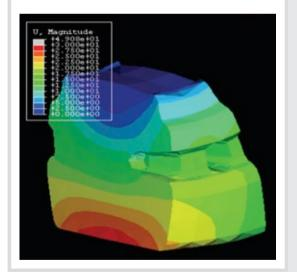
Additional Facts About the Solideal SolidAir SM Tires for Skid Steer Loaders

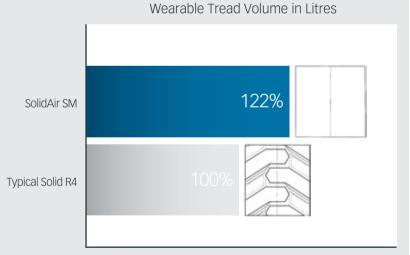
Tire Specifications

TIRE SIZE	RIM SIZE	ACTUAL TIRE DIMENSIONS [mm] [<i>inch</i>]			LOAD CAPACITY			
					C	Static		
		O.D.	O.W.	O.T.D. [mm] [<i>32nd</i>]	6 km/h <i>4 mph</i>	10 km/h <i>6 mph</i>	25 km/h <i>16 mph</i>	0 km/h <i>0 mph</i>
31x10-20	7.50	781	237	34	4030	3660	3100	4680
		30.7	9.3	43	8900	8100	6850	10350
33x12-20	7.50	831	287	40	5200	4720	4000	6040
		32.7	11.3	50	11500	10400	8850	13350
36x14-20	7.50	909	326	43	6175	5605	4750	7175
		35.8	12.8	54	13650	12350	10500	15850



SolidAir Smooth offers maximum durability and tread life in extreme hard surface applications





Authorized Distributor:	
	camoplast solideal
	solideal